

# Spring HOME & GARDEN Directory

	Koch's Lawn & Garden, Inc4
	Krebs Auto Detailing8
All Air Solutions, LLC19	Lewistown Valley Greenhouse14
AquaStyle Creations	Mauch Chunk Pharmacy8
Arthur J Henry Lumber10	Mehmeti Lawn Care & Landscaping10
Barbosa Sewer & Drain, Inc8	Mint Salon and Spa8
Becker Mobile Homes4	Mountain Vista Real Estate14
Blue Bomber Notary	Mr. Paver Construction10
Buckno Lisicky & Co4	Overhead Door Company of Allentown11
	Palmerton Garage Doors, Inc10
Fegley Oil Company, Inc6	Palmerton Lumber9
	Patriot Seamless Gutters LLC18
Fine Art and Travel Photography7	Pennsylvania Lawn & Landscape16 & 17
Forest Hills Rehabilitation Center14	Pine Haven Farm Market18
Getz Personal Care Home10	Redline Floor Covering10
Hager Furniture Co15	Richard Diehl Paving5
Herbein's Garden Center6	Service Electric21
Hiles Bros. Construction Services	Stoves n Stuff Limited5
Home Solutions Partners	Stroudsburg Granite Co10
	Walters Monument Co8
K.C. Stoves & Fireplaces12	WFMZ24
Kleckner & Sons	Whitehall Turf Equipment19
	Wildoner Insurance14



### 'IMES NEWS

TNONLINE.COM I 594 BLAKESLEE BLVD. DR. W., LEHIGHTON, PA 18235 610-377-2051

# Lehigh Valley Press ivp

LVPNEWS.COM | 1633 N. 26TH ST., ALLENTOWN, PA 18104 610-740-0944

### Scott Masenheimer - Publisher Fred Masenheimer - Publisher Emeritus

Ad Composition Lucinda Anthony, Nicole Albert, Alison Thakrar, Tanya Pecha

> Times News Advertising Sales Jennifer Benninger - Advertising Director Darlene Hentosh, Kimberly Howey

Lehigh Valley Press Advertising Sales Terry Plinke - Advertising Director Sharon Policelli, Sarah Hesener

# April 2024 How to create an outdoor living retreat

Al fresco entertaining has taken off in recent years. It's much more common today to find homeowners who want to extend living spaces to the outdoors in meaningful ways that go beyond a few lawn chairs and a stand-alone grill. Dream backyard living rooms mirror similar spaces indoors and contain features like cozy corners, lush furniture and televisions or movie projectors. Plus, they often abut additional outdoor luxuries like fully functional kitchens.

Homeowners have various options when designing outdoor living spaces. Above all else, spaces should be created with the goal of encouraging people to get together. Here are some ideas.

### **Poolside retreat**

features likely want this area to be the star of the entertaining space. Furniture will be more of the lounging variety, with comfortable chaises and spots to catch the sun. If a swim-up bar isn't possible, a rolling bar cart can be stocked with essentials for cocktails or mocktails for the kids. Furniture near the pool will be exposed to a lot of sun, so look for durable, sun-resistant fabrics.

### Fireside nook

Gathering around an outdoor fireplace or fire pit is a treat when the weather cools down. Mirror the look of the same setup indoors by arranging outdoor sofas so they flank the fireplace. Add some ottomans or side tables for stowing mulled cider or hot chocolate. A mantel above the fireplace can hold pots of greenery or candles that add to the ambiance.

### **Consider a custom banquette**

Unused corners on a patio or rooftop retreat can utilize a custom-made banquette that provides the functionality of a sofa sectional outdoors. Have a contractor design it to the exact specifications of the area, and add a rug to ground the space.

### Vary the flooring


Depending on the entertaining space, a balance of soft grass, pavers or other hardscape will be necessary. Certain areas will need to be hard enough for chairs and other furniture, particularly for those who are including an outdoor dining table in the design.



### **Create some privacy**

Some homeowners are lucky enough to Homeowners with pools and other water have natural barriers that offer privacy in their entertaining spaces. When there isn't enough, tall shrubs, inexpensive bamboo fencing or trellis can provide a blind that makes an outdoor living area more cozy and private. Consider placing tall, potted plants on rolling casters to improve privacy as the need arises.

Outdoor living spaces are all the rage, and they can add value and functionality to most any home.





Let's start the pond season right! Spring is simply the most exciting time of the year for maintenance if you want a healthy ecosystem come summer.

### Certified Aduascape Pond. Water Feature Installation & Maintenance

Serving Lehigh Valley, Carbon County & The Poconos, (PA) Area





When you buy products made from recycled materials, recycling keeps working. To find out more, call 1-800-CALL-EDF.

### 4. SUPPLEMENT 2024 Maintaining a lawn routinely roamed by pets

attention to any landscape. Many of grass. But that approach could homeowners toil for hours each be doing the lawn a disservice. week to ensure their lawns are According to The Home Depot, pristine, or invest in lawn care letting the lawn grow to at least services to help maintain a yard if three inches will help keep moisture they do not have the time to do so in the soil and prevent evaporation. themselves.

While many treatments can roots, creating a healthier lawn for be applied to lawns to help them pets and people. thrive, animal waste is not among **Create pet paths** them. Pet owners who aspire to have beautiful lawns will have to take a in these high-traffic areas to few extra steps to ensure lawns can minimize the sights and signs of pet persevere despite the presence of traffic. Mulch or crushed stone can furry companions.

### **Reseed with a damage-resistant** look like intended features. grass

There are many different types of grass, and some are more resilient nitrogen, which can burn grass and than others. Tall fescue, Kentucky turn it brown. It's not possible to bluegrass, perennial ryegrass, and water down urine or pick up solid Bermuda grass are just some of waste immediately every time a the grass varieties that can capably pet goes outdoors, so designate a handle pet traffic. If replacing the pet-friendly spot for potty time. Use entire lawn is not possible, consider fencing or a dog run to separate this reseeding or addressing the areas area and help mitigate "land mines" that pets frequent.

### Strengthen the root system

Homes

Established 1961 **RT. 145** WALNUTPORT

610-767-5248

It may be tempting to cut the and away from potentially toxic lawn short, particularly if dogs or plants.

Vibrant, green lawns can draw cats like to nibble on longer blades That moisture will strengthen the

Various materials can be used establish these pet highways and

### Set boundaries

Pet urine contains high levels of

all over the lawn. Fencing also can keep pets out of vegetable gardens



Avoid chemical lawn treatments

and weed and pest preventatives.

### Look for alternatives

If maintaining a lawn with pets variety of materials. Scale back on friends playing in the yard.

grass, and incorporate groundcover, When pets use the yard and rest hardscape materials like pea gravel, on the lawn, you'll need to eliminate or extend the patio. Artificial turf products that can be harmful to also is an option, as it won't brown them. Choose all-natural fertilizers and wither. Some turf products can even be quickly and thoroughly cleaned with water.

It can take some trial and error seems like an uphill battle, consider for pet parents to protect their lawns swapping out your landscape with a from the effects of having furry



Set up with lots of extras & ready to move in!!

Celebrating 61 years in business

Hours: Mon. & Thurs. 9-8 • Tues. & Wed. 9-5 • Fri. 9-4:30 • Closed Sat. & Sun. www.beckerhomesofpa.com



## IT'S A SPRING THING, AB NATURAL STONE!

After months of winters grip The Lehigh valley has begun to wake up to the sounds, smells and colors of spring. Our Landscape supply yard is full of new inventory just waiting to make its way to your homes and businesses. Mountains of Mulch have been freshly ground, dyed and in some cases aged to perfection. Our stone bins are full of all your favorites for your touch ups and new landscape bed installations. WE PRIDE OURSELVES ON THE QUALITY OF OUR MATERIALS AND ENCOURAGE YOU TO INVESTIGATE THE DIFFERENCES WE DELIVER.

AB NATURAL STONE is a family owned and operated company with over 26 years experience of our respective fields. We continually strive to bring you the best quality products, at competitive pricing, with a fast delivery time. Our help extends to you, the do-it-yourself homeowner or the seasoned contractor looking for quality materials.

I'd like to thank you, our customers, and the East Penn Press team for your continued support. If we could be of any service to you (even for advice), we are here and more than willing to help. We are conveniently located at 4337 HAMILTON BLVD, ALLENTOWN PA 18104 or by phone at 610-398-7200 <u>WWW.ABNATURALSTONE.COM</u>.



### **GARDEN RETREATS**

Choosing a garden style can get overwhelming pretty quickly for anyone, but especially new gardeners. By deciding on "must-have" key elements first, you'll be able to determine what type of perfect space is for you. And if narrowing it down to just one style just doesn't fit the bill, go for a combination of styles! You can adjust any element to create your custom style.

Here are a few styles to help motivate your decision making.



<u>Traditional</u> – If you like symmetry and balance, this may be the perfect solution for your yard or garden. Clean walkways, clipped hedges/boxwoods and a balance of trees and her the with act a let of calcum mixed throughout shrubs with not a lot of color mixed throughout are what make this the quintessential garden style of older estate homes. You may see cylindrical lined boxwood hedges in the courtyard with a water fountain or large urn as the focal point. The key to this style is keeping it well maintained and trimmed. It is both elegant and sophisticated like the southern

Photo Credit: Olivia Rose Lowery



Kelly Comperatore Meeder

Cottage - Here we have a relaxed and sometimes unruly style with an abundance of color. This whimsical garden style is usually overflowing onto pathways to create a soft-edged and fragrant stroll. You can feature items such as arbors & trellises, white picket fences, window boxes, and terra cotta pots. Your imagination can run wild in this garden, literally! Plant poppies, coneflowers, wildflowers, daisies, and sunflowers for a rainbow of colors and have fun experimenting with new varieties of plants. Planting flowers in small groupings is best.

plantation's front garden charm.



**<u>Tropical</u>** – This happens to be my favorite style for my patio area where I tend to spend the majority of my spare time. This garden style is very easy to achieve in a small amount of time because yeap and the start of the second s time because you can plant most of the tropical plants in pots and arrange them to give the effect you want to achieve. Use large-leafed plants like elephant ears (Alocasia

and Colocasia), canna and Asiatic lilies, palms, banana trees, ferns, and Mandevilla. I also enjoy adding impatiens for their vibrant colors. Key elements such as stone, pebbles, moving water and the soft lighting of torches or outdoor chimineas will add the dramatic effect of an island paradise right in your backvard.



Contemplation – Also known as a Zen garden, tracing back to 1300 AD Japan, this is a place for reflecting spiritually and mentally with no distractions. Simple plantings of green moss, grass, rounded shrubs, and airy trees promote relaxation. Stone will represent mountains and raked sand in wavy patterns represents the movement of water. Focal points are statues or stone pagodas. Serenity is the main goal for creating this garden style and can mean different things to everyone, whatever brings peace to you is what you should include in your contemplation garden.


Whether you choose one style or a mixture of several, your garden is YOUR creation and whatever your imagination inspires you to create with your hands. The key is not to mix too many elements and different materials. You can mix several styles but do it purposefully. The best part of gardening is, you can always change or move plants and elements!

Stop by Herbein's Garden Center Today!



610-965-9585 | herbeins.com | 4301 Chestnut Street | Emmaus





Check out "It's In Your Nature" by Barry Reed on Saturdays!



2024 April

# April 2024 How to keep your lawn looking green

of the National Association of Landscape Professionals, 81 percent of all Americans had lawns and 79 percent said a lawn is an important feature when buying or renting a property.

Even though lush lawns are still coveted, due to drought, the financial climate and even invading insect populations, many people are taking inventory of their landscapes and deciding if a lawn is a priority, even going so far as to reinvent their spaces with lawn alternatives. Still, there are ways to keep properties green no matter which route is taken. Here's a look at some environmentally friendly ways to address a landscape. **Irrigate from below** 

There are many ways to water landscapes, but homeowners may want to take their cues from the commercial farming industry. Drip irrigation systems utilize a network

Homeowners' fasciation with a of valves, pipes and tubing close to lush, green lawn is something that the roots of plants or under the soil. has developed over time and is still Such systems are more efficient than "growing" strong. According to a surface irrigation options, helping to 2019 survey conducted on behalf save water and nutrients in the soil.

### Water early

Scotts Lawn Care suggests watering a lawn in the morning before 10 a.m. when it is cooler and winds tend to be calmer. This ensures water can be absorbed into the soil and grass roots before evaporation occurs. Watering midday may cause the water droplets on the lawn blades to heat up and actually scorch the lawn.

### Plant a new grass type

Homeowners can experiment with eco-friendly grass seed blends that mix native grasses and may not require as much water nor ideal growing conditions.

### **Utilize green alternatives**

Rather than focusing solely on grass, some homeowners are turning to alternatives like clover and even moss, particularly if their landscapes do not See **GREEN** on Page 9

### NEW AT AFFORDABLE PET CENTER INC. **SELF-SERVE DOG WASH**

Washing your dog just got easier! Skip the fuss and mess at home and visit our Self-Serve Dog Wash in store. It's easy to use for both you and your pet! Just insert your money, push a button, and the wash begins! We have aprons and towels here at the store and steps to make getting into the wash easy for small dogs.

The Self-Serve Dog Wash can hold large dogs, the max weight is 300 lbs. After each wash, our team removes all hair left behind, sanitizes the area, and washes the used towels.



Stop in to groom your dog, and don't forget a treat or toy afterwards!

2022 Main Street, Northampton, Pa 18067 affordablepetcenterinc.com 610-440-0245

### **50% OFF STUDIO INVENTORY** Lehigh Valley and international images print, canvas, unframed/framed



jackielewis55@outlook.com studio by appointment 610.395.8311 Sale priced from \$30 to \$150



HOURS **Monday-Friday** 9am-8pm Saturday 9am-6am **Closed Sunday** 

2022 Main Street Northampton, Pa 18067 Lower Level Rear P/610-440-0245 F/610-440-0753

affordablepetcenterinc.com









Barbosa Sewer & Drain make quality service their goal. A family owned & operated business for 25 years, with over 30 years of experience in this field. The company has lifelong ties to the local area, and is proud to serve its customers with all of their septic needs, including septic cleanings, repairs, and installations.



Call now to schedule your spring septic system cleaning to keep your system running smoothly and to become one of their many loyal customers.

### **Credit Cards Accepted • Quality Service Guaranteed**



April 2024



### CONTINUED FROM PAGE 7

conditions. This may reduce the need for chemical fertilizers and herbicides. The result is still a green, rely inviting yard.

### Watch the lawn height

Mowing too frequently or at too low a height may compromise the lawn's ability to thrive. Grass cut to the proper height develops a deep root system to better locate water and nutrients in the soil. That means homeowners may not have to water as much or as frequently. Taller

lawns also shade the soil and the roots, reducing some evaporation. Compost

Leave the clippings on the lawn not have the most pristine growing to break down and further feed nutrients to the lawn, helping it look greener and thrive. Furthermore, on supplementation with compost to reinforce the nutrient profile in the soil. The National **Resources Defense Council says** composting is the natural process of recycling organic matter, such as leaves and food scraps, into a valuable fertilizer. It doesn't take much to nurture compost in a yard.

> Green landscapes are possible with a few tips that help conserve water

and maximize natural resources.





4 ways to make your garden more successful

Homeowners enjoy gardening for many different reasons. In addition to adding beauty to a property, gardens can offset grocery costs by yielding tasty produce. They also offer important habitats and food sources for both insects and animals.

### 1. Start small.

You may have visions of an expansive garden growing rows of crops or acres of flowers. But it is smart to start small and build on what you find successful, which includes plants that thrive in your lawn and garden. This also is beneficial if you are unsure of vegetable yields. Several blooming plants producing bushels of crops can be overwhelming, especially if you can't get to harvesting or cooking them in a timely fashion.

### 2. Assess the soil.

Plants need nutrient-rich soil to encourage extensive root systems and produce strong, hardy plants. Nourish soil with organic matter, such as manure, compost, shredded leaves, and natural mulch. Add this organic matter in the off-season to give it enough time to be incorporated into the ground before spring. You can have your soil tested for pH and other characteristics that make it friendly or averse to plants at a local garden center.

### 3. Arm yourself with knowledge.

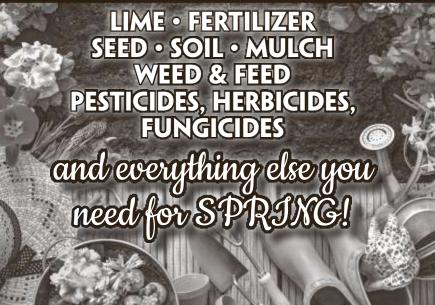
Do you know how deeply to plant seeds and how far apart to space plants? Are you aware of the sunlight needs of certain flowers or plants? If not, read the packaging and do your research so your plants have the best chance of not only sprouting, but also surviving. Many people prefer to start seedlings indoors in late winter and then transfer those plants outdoors when they are stronger and more established.

### 4. Use rainwater.

Rainwater contains fewer contaminants and additives than tap water, which can benefit garden plants. Collect rainwater in rain barrels and use irrigation systems to deliver it to the garden. Home gardens can yield many gifts, from flowers to fruit. Beginners can utilize some time-tested strategies to increase their chances of planting a successful garden.

### For More Help Call or Stop By







844 Catawissa Road, Tamagua **OPEN MON.-SAT. 8 AM-5 PM** @kochsfarmservice 570-668-3849 🖂 VISA DISCOVER mostercard

10. SUPPLEMENT



# Service is our family tradition at Overhead Door

Whether you're a homeowner needing service for your garage door opener, or a builder looking to contract with a reliable company for garage doors, Overhead Door Company of Allentown<sup>TM</sup> is ready to serve you.

For more than 60 years, the Potocnie family has been serving both residential and commercial customers in the Lehigh Valley, the Poconos and Bucks County with garage doors and garage door openers. Now, a third generation of the family is part of the business. The late James J. Potocnie established Overhead Door Company in 1962, working long hours to build up the business with the help of his wife, Rosie.

His son, James M. Potocnie, worked with his father for years and eventually became sole proprietor. The third generation, Michael and his younger brother Andrew, are a part of the company, working in sales for 20 and 18 years, respectively. They, along with 25 full-time employees, provide prompt, courteous and expert service 24/7.

They have been recognized by the Whitehall Chamber of Commerce as 'Outstanding Business of the Year', Women's Choice Award for over a decade, and are members of several professional organizations.

They were recognized by Overhead Door Corporation as the largest Overhead Door distributor in a small market area. Their sales force has good relationships with the area's top architects, commercial contractors and residential builders, and serves individual homeowners with the same expertise and courtesy.

Visit their showroom at 4498 Commerce Drive, Whitehall, and call 610-262-3530, visit their website at ohdallentown.com, or visit them on their Facebook page.





CALL: 610-262-3530

Are you in the market for a new wood, gas, pellet, coal, oil stove or fireplace? Look no further than K.C. Stoves and Fireplaces! Our family owned business, since 1988, has everything you need to heat your home efficiently. Come on in and feel the heat at K.C. Stoves and Fireplaces and speak with our knowledgeable sales staff.

Come visit us at our showroom in Alburtis where you can see our full line of quality products. We have 70 units on display and 50 operating units for you to check out. We carry a full line of stoves from Harman, Quadra-Fire, Jotul, Napoleon and Vermont Castings. If you're in the market for a new grill, we carry the full line of Napoleon Gourmet Grills to make your backyard grilling experience one of a kind!

Our friendly, experienced and knowledgeable sales staff will work with you to find the best fireplace or stove that suits your home and needs. All of our NFI certified technicians will install your unit efficiently and professionally. We guarantee you will find what you need to heat your home and will not be disappointed.

Here are a few words from our customers:

"My Vermont Castings gas stove would not light. This stove has run extremely well for 22 years with very little service. Called KC and they got me a service call in the middle of winter within a week. Howard came and got my old baby going again, actually had 2 parts with him for this dinosaur! Thanks to KC and Howard for great and timely service." -Robert Z.

"I recently purchased a home and there was a fireplace present, that I thought was installed by KC Stoves. It turns out it was not. This fireplace that was previously installed did not meet code. Keith Oldt of KC Stoves went over and beyond to help me obtain the information I needed. His effort and willingness to help exceeded any expectation that I may have had. When needed, I will definitely be a customer of his. His actions gained a positive review and any further verbal recommendations that I can give to anyone who may ask." -Alex M.

"If you are interested in a pellet stove or fireplaces, then head on to Alburtis and visit K.C. Stoves. Keith and his staff are courteous, knowledgeable and deliver what they promise. They have tolerated all my questions. If you purchase pellets or stove maintenance in the "off season", the discounts are quite appealing." -Kris B.

"Moved to PA in August 2019 and decided at that time to be prepared for winters here. Updated the firebox with a propane Heatilator brand fireplace, total replacement. Couldn't be happier 6 months later. Kevin, his installer and tileman team, did an excellent all-around job. Following KC's informative pros & cons advice, as to proper size, desires and aesthetics, this was a happy Welcome to Pennsylvania decision." -C. Basso

"I have a pellet stove now for 10 years. Every time I need parts & supplies I go to KC stoves. They always have plenty of supplies & parts in stock. Their prices are good. The people that work there are nice & friendly and knowledgeable. I shop around for the best price on supplies & parts and most of the time KC has the best price. One important thing to remember: Every time I went to KC for something THEY HAD IT IN STOCK. A lot of the other stove places around (I've been to all of them) don't have stuff in stock. They try to BS you why they don't have it in stock and they can order it for you. I don't know about the rest of you but when my stove is down and I need a part or something else, I WANT IT NOW, not tomorrow or next week or whenever. If I didn't want it right away and want to do business like that I would stay home in my house and just order it online. That's why I go to KC Stoves. They are A #1 in my book." -Mike





### Kleckner's: The Latest in Quality Products; the Same Personalized Service

### **NOW OPEN at our Emmaus location!** Fully functional state-of-the-art kitchen.





EMMAUS Mon.-Sat. 9 am-5 pm Thur. 9 am-7 pm **Closed Sunday** 610-965-9851

Kleckner and Sons, one of the oldest family-owned appliance stores in the Lehigh Valley, is still going strong, with two convenient locations, at 575 Chestnut Street in Emmaus and 2177 MacArthur Road in Whitehall.

After 79 years, Kleckner and Sons continues to succeed because of the family's dedication to quality and service.

Allen Kleckner, his son Roy and his son-in-law, Joseph George, opened their first store in 1945 at 421 Main St. in Egypt. In the early 1970s, Joseph George's sons, Donald and Dale George, took over ownership of the business, which is still considered "The Leader" in appliance sales and service today.

The main store is the oldest business on MacArthur Road and is now owned by Doreen Cantalini and Todd George, great-granddaughter and great-grandson of Allen Kleckner. The Emmaus store has been serving the community since 1980 and is open 6 days a week.

Kleckner's always has a large selection of the latest in name brand appliances available and will service everything they sell. Their knowledge and commitment to personalized service helps them stand out compared to other appliance stores.



WHITEHALL Mon.-Fri. 8:30 am-8:30 pm Sat. 8:30 am-5 pm Open Sun. Noon-4 pm 610-433-4202





Full line of name brand appliances and **Catnapper recliners** 

Professional sales staff & factory trained service technicians

**"SERVICE IS OUR MOST IMPORTANT** PPODUCT"

### **BRANDS YOU KNOW & TRUST at Two Great Locations**

**EMMAUS** 575 CHESTNUT ST 610-965-9851 Parking & entrance in rear off Moyer St. Hours: Mon - Sat 9am to 5pm

Thur 9am to 7pm Closed Sundays EMMAUS ONLY Evening hours by appointment

WHITEHALL 2177 MACARTHUR RD 610-433-4202

Hours: Mon - Fri 8:30am to 8:30pm Sat. 8:30am to 5pm • Sun. 12pm to 4pm

WWW.KLECKNERANDSONS.COM

# **Outdoor plants toxic to household pets**

Pets bring many positive changes thought to the plants they include in toxic agent is found in the bulbs. to households. Pets can make homes more lively, and the companionship of animals can reduce feelings of loneliness while offering additional health benefits to pet owners.

Individuals who are preparing to adopt or purchase pets need to be mindful that they may need to make changes at home to ensure residences are safe places for pets to reside. Much in the way new parents must assess the environs for potential hazards to babies. pet owners should conduct similar inspections. These safety checks should occur both inside and in the yard if pets will be spending time outdoors. Poisonous plants are a potentially hidden hazard prospective pet owners must address before bringing a new pet home.



# INSURANCE AGENCY

their homes and yards beyond the care instructions and how they can add to the aesthetic appeal. Homeowners may know if a plant likes the sun or shade, but they may not realize its potential for toxicity. That's because adults in particular are not prone to ingesting the plants in their yard that are inedible, unlike curious pets that may sniff and nibble plants when exploring their environments. For those with dogs and cats that will spend time outdoors, it's best to be aware of these potentially toxic plants, courtesy of the ASPCA, Dr. Buzby's and Garden Design.

### Autumn crocus:

There are various types of crocus plants, but the one most toxic to dogs is autumn crocus. The entire plant is People generally do not give much toxic, but the highest concentration of

· Sago palm:

People in warm climates may enjoy the look of palm trees on their properties. Despite its tropical and relaxing appearance, the Sago palm is extremely poisonous if ingested by pets, with the seeds being the most toxic part. · Lily:

Lilies are highly toxic to cats in particular. Even grooming pollen off of their fur or drinking water out of a vase where lilies are kept may cause kidney failure.

### Tulips

and hyacinth: These early bloomers are beautiful flowers, but each contains a similar alkaloid toxin that is mild to moderately toxic to pets. Again, the highest concentration is found in the bulbs, which dogs or cats may dig up while exploring.

### · Aloe vera:

This soothing succulent may be part of an arid climate landscape. Aloe contains saponin, a toxin with foaming properties that can harm pets if ingested and cause severe dehydration.

### · Begonia:

A popular outdoor and houseplant, begonia has decorative flowers and attractive leaves. However, the plant can be toxic to cats and dogs if ingested. particularly the underground tubers. · Azalea:





present in household landscapes. It's important to note that azaleas can be toxic to dogs and cats.

### · Yew:

American, Canadian and Japanese yew may be found around properties. These shrubs produce small red berries with green centers (almost looking like the reverse of a Spanish olive with pimento). Yew is toxic to cats and dogs. · Dahlia:

Dahlia produce flowers in different colors, so they are common in flower This flowering shrub produces beds. However, these plants also are mildly toxic to pets.

> Many toxic plants can irritate the gastrointestinal system in pets, potentially resulting in vomiting. diarrhea or lethargy. Those who suspect a pet has ingested a poisonous plant should contact the ASPCA Animal Poison Control Center at 888-426-4435 or their local veterinarian to learn about how to respond to possible exposure.





MONTHS OF JUNE, JULY & AUGUST)

"Where Quality is Affordable"

# **QUALITY AND SERVICE DRIVE** PENNSYLVANIA LAWN & LANDSCAPE

For over 30 years, Pennsylvania Lawn & Landscape has been serving the Lehigh Valley and surrounding areas. A full service design/build and maintenance company, we have the experts to not only beautify your property, but regularly maintain it as well.

Our strength is in our people. Each person is part of a division, from fertilization to lawn maintenance and landscape to hardscaping. Each division has its particular focus and therefore through education, hands-on training and experience in their discipline, our technicians and installers have become some of the best in their field. While each division has it's own concentration, they are encouraged to coordinate and communicate with one another to better serve our customers with multiple needs. This way, each and every installation, application and task is completed correctly and without interference from one another. Additionally, this saves our customers money and stress from problems caused by having several different companies doing different things on one property that may disrupt or hamper the effectiveness of another.

We are dedicated to treating every property as if it were our own back yard, and strive to exceed expectations. We use quality materials and provide superior craftsmanship to ensure the delight of our customers during the job and after we leave their property. As with any company in the service business, word of mouth is the best form of advertising and those positive recommendations are why we have been able to grow and evolve into what we are today.



3439 Weidasville Rd, Orefield, PA 18069 | 610-395-9821 | www.palawnlandscape.com





Hardscaping Fertilization

Mulching

Lawn Maintenance

# 610-395-9821 palawnlandscape.com







### **Patriot Seamless Gutters:** Your Trusted, Local Gutter Experts

Patriot Seamless Gutters LLC is proud to provide **Competitive Pricing:** Patriot superior gutter solutions to homeowners and businesses throughout the community since 2009. With a reputation for excellence and a commitment to customer satisfaction, we stand as the leader for all your gutter installation and maintenance needs.

### Highlights of Patriot Seamless Gutters:

Seamless Gutter Installation: Our expert team specializes in custom seamless gutter installation, ensuring a perfect fit for your property. You can choose from 32 colors and various materials including 0.032 heavy-gauge aluminum, copper, and steel. We can match the perfect gutter system to your home's style.

Gutter Protection: Protect your investment with our gutter guard. Say goodbye to clogs and maintenance hassles with our innovative solutions. We install gutter guard that will outperform the competition at a fraction of the price.

Gutter Repairs and Maintenance: We offer comprehensive gutter repair and maintenance services to extend the life of your gutters. Our team can quickly diagnose and address any issues, keeping your property safe from water damage.

Seamless Gutters offers competitive pricing without compromising on quality.

Customer Satisfaction: We pride ourselves on delivering exceptional service from start to finish. Our team is responsive, reliable, and dedicated to meeting your needs. Check out our Goggle reviews to see what customers are saving about Patriot Seamless Gutters.

Patriot Seamless Gutters remains committed to excellence, and we look forward to serving this community for many years to come. Join the Patriot Seamless Gutters family today for gutter solutions that stand the test of time.

About Patriot Seamless Gutters:

Patriot Seamless Gutters is a locally, veteran owned and operated gutter company serving Carbon, Schuylkill, Lehigh, and Berks counties, including the surrounding areas. With over 15 years of experience and a dedication to quality craftsmanship, Patriot Seamless Gutters is the trusted choice for all gutter installation, repair, and maintenance needs.

Visit www.patriotseamlessgutters.com or call 610-737-7535 for more information.





### **Gardening offers** more than a day in the sun

Millions of people embrace opportunities to get back in their gardens each spring, and they might be reaping more rewards from that activity than they realize. According to the American Institute of Stress, gardening sparks a level of creativity among enthusiasts, and that can help to alleviate stress by lowering levels of the hormone cortisol. In addition, authors of a 2022 study published in the journal Urban Forestry & Urban Greening concluded that gardening during the COVID-19 pandemic helped people cope with coronavirus-related stress through outdoor activity.





# WHITEHALL TURF EQUIPMENT

### Go Green In Your Lawn and Garden This Spring

- Create a compost pile. Composting is an eco-friendly way to enrich lawns and gardens. Composting helps to conserve water because compost promotes moisture retention in soil, reducing homeowners' need to water their lawns and gardens while also helping them to save money on their water bills. Composting also helps homeowners avoid the need to use potentially harmful chemical fertilizers because compost is a natural, slow release fertilizer.
- Water at the right times of day. Homeowners who water their lawns and gardens at the right time of day can help the planet and reduce their energy bills. Watering during the coolest times of the day means less water will be lost to evaporation, ensuring water-needy

soil will get all it needs to help lawns and gardens thrive. Early morning watering before the sun reaches its midday peak and/or evening watering as the sun is setting are typically great times to water lawns and gardens, rather than when temperatures are at their hottest.

• Use a rain barrel. Rain barrels provide another great way to conserve water while tending to lawns and gardens. Rain barrels collect and store rain water from roofs and downspouts, keeping water from washing into sewage systems where it can't be put to good use. Water collected in rain barrels can be used in various ways. Many homeowners can use water from rain barrels to water their lawns, gardens and houseplants, saving money on their water bills along the way.



610-837-3620



# Warning signs of electrical problems

Homeowners know that owning a home provides a sense of accomplishment and satisfaction. Home ownership also can increase the chances individuals view their homes as a sanctuary where they can relax and enjov creature comforts they've personally chosen.

The comfort people feel inside their homes can be compromised when they begin to suspect certain safety issues, including problems. electrical The Electrical Safety Foundation estimates that home electrical fires account for roughly 51,000 fires and 500 deaths each year. Electrical problems will not always cause home fires, but it's still wise for homeowners to learn the potential warning signs that something is amiss with their home electrical systems.

### Flickering lights:

Flickering lights are more than a mere **Bulbs** nuisance. sometimesflickerbecause they become loose, which can be remedied by turning the fixture off, waiting for the bulb to cool down to the touch and then tightening it. • Frequently tripped However, if the bulb was already tight when it was flickering, then the ESFI warns this could be a sign of an overloaded circuit. The tech experts at CNET advise homeowners to contact a certified electrician if they suspect their home electrical circuit is overloaded.



### circuits:

on electronic like routers. desktop router. computers, can be a major nuisance. know something is wrong But frequently tripped with

circuits indicate people rely so heavily than a suddenly shutdown of a licensed electrician, Tripping tablets, actually a safety net that to smartphones, and more, shuts down the electrical something is amiss. a tripped circuit that current of a home in • Warm or discolored wall report their presence to cuts power to a home order to let homeowners **plates**: their

the system. Frequently presence of an electrical tripped circuits should be odor coming from an In a day and age when problem that's greater brought to the attention outlet. devices computer or disconnected who can identify what's a home pose a serious is causing the

It may not be common immediately. electrical practice to touch wall

plates, but the ESFI notes this can be a good way to determine if a home is having electrical issues. Discoloration on the wall plates should be enough to draw homeowners' attention. Some wall plates may even appear to be melting. Each of these issues could be a byproduct of various problems. including damaged wiring. Α certified electrician can determine what's behind warm and/or discolored wall plates.

2024

April

### Burning odor emanating from outlets:

The unpleasantness of this warning sign of electrical problems is enough to compel an immediate investigation. Homeowners who detect a burning odor in their homes but aren't sure where it's coming from are urged to inspect their wall outlets. If the odor seems to be coming from an outlet, it could be due to various factors, including exposed wiring, poorly installed wiring, damaged wiring, or a foreign object in the outlet. Contact an electrician immediately if you detect a burning

Electrical issues in system safety risk. Homeowners alert homeowners should learn the warning signs of such issues and a licensed electrician





Limited time.



# The basics of home inspections

The process of buying a home involves a number of variables that present at various times throughout buyers' search for a home. For instance, real estate professionals typically advise buyers to receive a mortgage preapproval prior to beginning their search for a new home. Once such preliminary measures have been taken care of, buyers can then search for a home and ultimately make an offer.

One of the more critical steps buyers can take when making an offer is insisting that the offer is contingent upon a home inspection. Home inspections offer a measure of protection that can save buyers from investing in properties that may look nice to the naked eye, but feature a host of costly problems beneath the surface. Individuals new to home buying may not know what to expect of the inspection process. In such instances, the following rundown can shed light on home inspections.

### Recognize inspection may be mandatory.

Though it's not always the case, home inspections may be required by mortgage lenders. Lenders want to ensure borrowers can repay their loans, which might prove difficult if a home is in need of considerable repairs. That's why home inspections tend to be mandated by lenders, even if they're paid for by buyers. Estimates from HomeAdvisor indicate home inspections cost between \$279 and \$400 on average, but that cost is well worth the peace of mind of knowing you won't unknowingly be buying a money pit.

### You choose your own inspector.

Buyers will choose their own home inspector, so it can pay dividends to start asking people you trust for recommendations even before you begin searching for a new home. Realtors also may recommend inspectors they've worked with in the past. The International Association of Certified Home Inspectors<sup>®</sup> (nachi. org) also can help buyers find a home inspector.

### • You can, and should, attend a home inspection.

It's wise for buyers to attend a home inspection. Doing so allows them to see potential issues firsthand. Some seasoned home inspectors even prefer clients to attend an inspection so they can point out issues as they go through the house and answer questions



directly rather than later on over the phone or via text or email. Though inspectors typically will answer questions off-site, it's easier for both buyer and inspector to discuss issues in person on the day of the inspection. And for buyers, this can be a great way to become more informed about the home inspection process.

# • Expect to spend a good deal of time at the inspection, and not necessarily with the sellers present.

The National Association of Realtors indicates inspections can take as long as three hours, so this won't be an in-and-out excursion. Buyers don't want to rush the process, so block out ample time on your schedule to attend the inspection. In addition, sellers typically are not home during an inspection, though it can happen. Buyers who don't want sellers present can request that they are not on the premises while the inspection takes place. There may not be anything to compel sellers to be off-site, but it can't hurt to ask.

Home inspections are a vital component of the home buying process. It's imperative that buyers take inspections seriously so they can feel confident they are not investing in a flawed property.



### April 2024

# What to know about reseeding or replanting your lawn

Spring marks the return of flowering plants and warm weather. And homeowners know that spring also ushers in the return of home renovation season.

Homeowners undoubtedly have an extensive list of projects on their to-do list this spring, and that may include helping their lawns and gardens recover after a long winter. Unpredictable weather, which can include drought and excessive rainfall and everything in between, can take its toll on a lawn. In certain instances. the best solution may be planting new grass. But homeowners can consider these tips before they begin the process of reseeding or replanting their lawns.

### Scarify the lawn.

Scarifying a lawn can help to create a clean slate, but the timing must be right. Various lawn and garden experts, including those at BBC Gardeners' World Magazine, recommend scarifying in spring or early autumn. But don't jump the gun when scarifying in spring by scarifying before the lawn has started to grow after a dormant winter. Scarify when the soil is a little wet and the grass is once again actively growing. Scarfiying can remove any lingering weeds from last season and also pull up any moss that might have taken hold over the winter. Without weeds and moss to contend with, freshly planted seeds are in better position to thrive. · Work with a landscaping professional.

Homeowners with manageable lawns can likely scarify their own lawns grass. The latter task is not so simple, with a relatively inexpensive plug-in as the lawn care experts at Scotts<sup>®</sup> note scarifier. However, scarifying can be a that choosing the correct seed is a vital strenuous physical activity, particularly part of reseeding or replanting a lawn. for homeowners with large lawns. Choosing seed may sound simple, but In such instances, homeowners can it's a potentially complex decision that benefit from working with a qualified requires knowledge of the existing landscaping professional. professional can scarify the lawn and grasses are best planted in spring or subsequently reseed or replant new early fall, while others are best planted



Such a grass, including when to plant it. Certain

in summer. A qualified landscaping professional can identify the existing grass and plan the seeding or planting around this important detail.

### · Prepare to water the lawn.

Watering is vital to the long-term success and health of freshly planted grass seed. Scotts<sup>®</sup> urges homeowners to keep the top inch of soil consistently moist, but not soggy. That requires a daily commitment, and setting a multifunction hose nozzle or sprinkler to the mist setting once per day or more if it's hot outside can increase the chances grass will grow in thick and strong. Scotts<sup>®</sup> recommends keeping the top two inches of the soil moist until the new grass reaches a mowing height of roughly three inches. Once that benchmark has been reached, watering frequency can be cut back to about twice per week, but now the soil should be deeply soaked instead of misted. The soaking will help roots grow deep into the soil.

Spring is a great time for homeowners in various regions to reseed or replant their lawns. With the right approach, homeowners can enjoy a full and lush lawn throughout summer.







# WAKE UP YOUR DAY NEWS TRAFFIC WEATHER

WFMZ.COM