HOMES GARDEN September 2024

A SPECIAL SUPPLEMENT OF THE

MES NEWS | TIMES NEWS | LEHCH VALLEY PRESS TOP

fall HOME & GARDEN directory

AB Natural Stone4	Kreb's Auto Detailing	21
All Air Solutions, LLC12	Lehighton Outdoor Center	14
Barbosa Sewer & Drain, Inc15	Marzen Feed & Hardware	14
Becker Mobile Homes19	Mauch Chunk Pharmacy	16
Bo Tkach Foundation14	Mint Salon and Spa	16
Buckno Lisicky & Co16	Mountain Vista Real Estate	9
Cheng Law Office, PC21	Overhead Door Company of Allentown	13
Fegley Oil Company, Inc9	Palmerton Garage Doors, Inc	17
Forest Hills Rehabilitation Center22	Patriot Seamless Gutters, LLC	5
Herbein's Garden Center11	Redline Floor Covering	16
Home Solutions Partners6	Service Electric	24
Iron Valley Real Estate Northeast21	Stoves N Stuff Limited	17
KC Stoves & Fireplaces10	Walters Monument Co	9
Kleckner & Sons8	WFMZ	20
Koch Farm Service, Inc18	Whitehall Turf Equipment	7



TIMES NEWS

TNONLINE.COM | 594 BLAKESLEE BLVD. DR. W., LEHIGHTON, PA 18235 **610-377-2051**



LVPNEWS.COM | 1633 N. 26TH ST., ALLENTOWN, PA 18104 **610-740-0944**

Scott Masenheimer - Publisher Fred Masenheimer - Publisher Emeritus

Ad Composition Lucinda Anthony, Nicole Albert, Alison Thakrar, Tanya Pecha

> Times News Advertising Sales Jennifer Benninger - Advertising Director Darlene Hentosh, Kimberly Howey

Lehigh Valley Press Advertising Sales Terry Plinke - Advertising Director Sharon Policelli

How to implement mixed metals throughout your next home renovation project: Tips from a designer

(BPT) - Design is a major component for any home Introducing renovation. mixed metals into the kitchen and bath is one of the latest design trends that should be considered when thinking through that next project. The eclectic aesthetic behind the mixed metal trend is popular across the design world and it only takes a few different types of materials, finishes and personality to get the job done. See below for ideas and easy ways to bring it all together, all while keeping budget in mind.

Where to look for inspiration

No matter the interior style you're trying to go for, getting inspired by the world around you or getting acquainted with what's trending in the interior decor space (via home/ lifestyle magazines or vlogs) are good places to start.

Maris Park Borris, Color Material & Finish (CMF) designer at Delta Faucet Company, says inspiration can strike from a variety ways and reminds homeowners, "Regardless of style or design intent, I think we can all find inspiration from different times or places in our lives. From your past, present or future, to online or even nature sources. People pick up on things that are meaningful to them!" Park Borris says.

By reading up and taking inspiration from others and trends happening within the design space, you'll start to notice general the mixed metal look in themes that are frequently incorporated, including the designed fixtures is a



dedication and creativity trend in motion. This year, metal. are all that's needed. To start, pick two or three contrasting metals with different tones to implement character and depth into the space, while selecting one of those as the cohesive thread across all. This will not only keep guests' eyes entertained, but it'll also give you the opportunity to introduce different textures and finishes for an elevated look.

Complement metals via beautiful. affordable fixtures

When renovating kitchen and bath spaces with mind, selecting beautifully mixed metal trend. A little simple start to get the

Peerless® Faucet launched and Bath Collections - all the with an array of unique finish options to choose from. Designed with sharp lines, soft curves and functional features, these collections deliver longlasting performance while uplifting any space.

In the kitchen, the Ezra Collection is available in Chrome, Stainless Steel and Matte Black finishes - all can be easily paired with Apply it to your space everyday decorative pieces one may already have on- home renovation project is hand. For example, try accessorizing around the faucet with soap dispensers, cabinetry handles, lifestyle and put it all together - it's pieces or even other appliances - pairing the finish with a contrasting

"You don't have to spend its all-new Ezra™ Kitchen a lot of money to achieve mixed metal look," Borris. "Identify where metal is already being used in your home. It's shocking to find that many decor pieces in one's home already come with a metallic finish that can be accessorized. There are endless inexpensive ways to bring some different hued metals into the home!"

Mixing metals into a sure to turn heads. Think through design plans, brainstorm metal selections as simple as that! With endless finishes, accessories and combinations, one's

imagination is the limit when it comes to beautifying a space. Remember, there are only a few key notes to keep top of mind when implementing this trend:

* Remember to pick two or more metals that are distinct from one another perhaps picking one with a cooler tone and one that is warmer.

* Designate one metal for more prominent use and use the others as accents.

* Leverage fixtures and products that automatically provide a specific tonal look to complement the space.

That's so metal

Mixing metals is a simple way to give spaces a unique touch. Metals like steel and copper offer a shinier, flashy aesthetic in the home while chromes and nickels give off a more polished, sophisticated look. Once the most prominent metal is identified for the space, complement it with either warmer metals like brass, gold and nickel or cooler ones like chrome and silver. Keep in mind that metal choices and combinations are all just a matter of the homeowner's taste preference in the end.

Pro tip - avoid using metals that look too much like one another so that the result doesn't look like a mistaken matching effort. Spaces and journeys within the home are also important to consider. Keep an eve on how one finish can mix and translate to the next room. This will create new experiences and an enjoyable walkthrough for vour guests.

Give your aging wood deck a composite makeover

(BPT) - Of the more than 60 million decks in the U.S., it is estimated that 50% are "past their useful life" and in need of repair or replacement, according to a report by the North American Decking and Railing Association (NADRA). If yours is among them, consider this. As long as your substructure is in good shape, resurfacing walking surface the with high-performance composite can be a simple way to breathe new life into your deck, requiring about the same amount of time and energy as resurfacing with wood. And, you'll never have to stain your deck again.

Composite decking, like Trex®, has gained popularity among today's homeowners who relish not having to sand, stain or seal the surface every year and who appreciate the eco-friendly nature of the material, which recycled and reclaimed decking:



materials. Better vet. and a few standard tools, install it.

deck from wood to "wow" high-performance, low-

Resurfacing with a little know-how different than rebuilding - Unlike building a deck even a novice DIYer can from the ground up, deck resurfacing involves Following are a few tips removing and replacing for taking your existing the deck boards with new materials to give by resurfacing it with it a fresh, updated look. Think of it as a facelift is made from mostly maintenance composite for your deck! Installing composite decking will

is also extend the life of a structurally sound. Start deck with boards that from the ground up by are warrantied to last examining the footings, anywhere from 25-50 years or more.

key-Before pulling up any

posts and joists. Pay close attention to the condition A firm foundation is of the wood. Discolored or spongy wood indicates rot boards, assess your deck's and should be replaced foundation to ensure it is before proceeding. As

long as the framing and substructure are intact, you're good to go.

Use your resources You don't need to be a building expert to tackle a resurfacing project. Utilizing online design tools and cost calculators can help you with product selection and budgeting. There are also step-bystep videos, installation guides and how-to articles available to walk you through the process.

Resurfacing an aging or decaying wood deck with new composite decking is a doable DIY project that can be completed over the course of just a weekend or two. You get a brand-new deck for a lot less money than starting from scratch, and a lot less hassle through the years.

For more expert advice and DIY resources, visit Trex.com.

Turn Your Back Yard into Your Own Personal Oasis

The change of season brings new opportunities for outdoor enjoyment and there is no better time than fall to install a new fire pit. Soak in the warmth by the fire while you relax with family and friends. AB Natural Stone has all you need to get started. We have different designs and models to complement any décor. We also have everything else you will need including patio pavers, stone and mulch to turn your back yard into an extension of your living space.

We pride ourselves on the quality of our materials and encourage you to investigate the differences we deliver.

AB Natural Stone is a family-owned and operated company with over 27 years experience in our respective fields. We continually strive to bring you the best quality products, at competitive pricing, with a fast delivery time. Our help extends to you, the do-it-yourself homeowner or the seasoned contractor looking for quality materials.

I'd like to thank you, our customers for your continued support. If we could be of any service to you (even for advice), we are here and more than willing to help. We are conveniently located at 4337 Hamilton Blvd., Allentown, PA 18104 or by phone at 610-398-7200.



Patriot Seamless Gutters LLC

Patriot Seamless Gutters LLC is your Times News Reader's competitive pricing without compromising on quality. Choice for Best RAIN GUTTERS 2 years in a row! Patriot operates out of Kempton, PA, with a satellite office in New Ringgold, PA. We have been in operation continuously since 2009 and are proud to announce our continued commitment to providing superior gutter solutions to homeowners and businesses throughout the Times News community and beyond.

At Patriot Seamless Gutters, we understand the importance of reliable and efficient gutters to safeguard your property. Our team of highly skilled professionals is equipped with the latest industry knowledge and experience to ensure that your gutter system not only performs flawlessly, but also enhances the aesthetics of your home or business.

Patriot Seamless Gutters offers seamless gutter installation, gutter protection, soffit, fascia, and snow retention systems to keep your property safe from water damage. We offer

With a strong focus on customer satisfaction, we pride ourselves on delivering exceptional service from start to finish. Our team is responsive, reliable, and dedicated to meeting your needs. Check out our Google reviews to see what customers are saving about Patriot Seamless Gutters.

Patriot Seamless Gutters is locally, veteran owned and operated serving Carbon, Schuvlkill, Lehigh and Berks counties, including the surrounding areas. With over 15 years of experience and dedication to quality craftsmanship, Patriot Seamless Gutters is the trusted choice for all gutter installation, repair and maintenance needs. Join the Patriot Seamless Gutters family today for gutter solutions that stand the test of time.

Visit our website www.PatriotSeamlessGutters.com or call 610-737-7535 for more information.



Projected timelines for popular renovation projects

Renovations help homeowners customize their homes to align with their needs and wants. Remodeling may be necessary to replace outdated fixtures and features, address mistakes previous homeowners may have made, or to make a home more functional.

Homeowners often find it beneficial to hire professional contractors when they have work to be done around the house to ensure the job gets done to code and to their satisfaction. Timelines for home remodeling projects vary depending on a number of variables, including the size of a crew as well as the scope of the project.

Once a project commences, the timeline can feel endless. The following are estimates of timelines for top remodeling projects to give homeowners an idea of how long their renovation projects may last, courtesy of Renofi, a company that provides a lending platform leveraged by credit unions nationwide to offer loans to consumers.

· Kitchen:

There are a lot of moving parts to a kitchen renovation, involving the services of electricians, plumbers, structural experts, and even interior design professionals. Not to mention the needs of craftspeople who can make custom cabinetry and countertops. Kitchen remodels can take anywhere from six to 12 weeks.

Bathroom:

The process of a bathroom renovation typically in-





volves demolishing the old bathroom, removing old ect can last one to two months. But the good news is fixtures and starting from the ground up. As with a that typically the rest of the house is livable while the kitchen remodel, bathroom jobs require the services of different professionals. That is why homeowners can expect three to 10 weeks for a bathroom, depending on the scope of the project.

Finishinga basement:

Finishing a basement can add valuable living space to a home. Establishing a home theater space or man cave may require installing framing, insulation, utilities, drywall, flooring, and any additional needs if the finished basement will have a bathroom or necessitate additional plumbing. A finished basement proj-

work is being done, so residents will not be disrupted.

Whole home remodel:

Hogan Design & Construction says that a whole house remodeling project can take anywhere from 16 weeks to 24 weeks. More involved projects can take

Remodeling a home often involves a considerable investment of time and money. Knowing how long a homeowner will be inconvenienced by the work can help the household plan accordingly.



Prepare your garden for winter's onslaught

Individuals who don't live near the **Plant a cover crop** equator or in another warm climate know that winter will rear its chilly head this year. Cold temperatures and snowy conditions may be excellent for skiing and sledding, but gardeners recognize these conditions are not ideal for their plants.

The inevitable slowing of activity in the garden during fall marks a time to shift attention from constant plant care to preparing the landscape for next season. It may be tempting to simply let Mother Nature take over, but a little pre-winter TLC can ensure gardens make it through winter unscathed.

Remove spent plants

Decomposing organic material is the basis for compost and other fertilizers. However, vegetable plants that are left to sit can lead to decay in the garden. Decaying plants can serve as hosts for pest populations and diseases. Rotting vegetables also can drop unwanted seeds into the soil, which eventually can strip nutrients that normally would go to next year's crops.

Ornamental plants and perennials can be cut back in fall. Cut down stalks and remove leaves.

The gardening resource This Is My Garden recommends planting a cover crop to set the stage for a successful spring. A cover crop protects the soil and can return nutrients to it. When the soil is bare during winter, weed seeds can easily blow in and lie in wait ultimately becoming a problem during the ensuing year. Cover crops can include clover or field peas, which will increase the levels of available nitrogen.

Amend the soil

Fall is a perfect time to add soil amendments, such as manure and compost. These fertilizers will add nutrients and break down gradually, enriching the soil over the winter.

Replenish mulch

Gardeners may have added mulch around shrubs and other areas of the landscape early in the season because it is attractive. But mulch also does much to reduce water loss and protect the soil from erosion. It may inhibit weed growth as well. Replacing mulch when the mercury drops can insulate the soil, which helps to regulate soil



temperature. A thick layer of mulch Most shrubs and trees should be pruned around root vegetables left in the garden in late winter, right before new growth. can offer protection against hard frosts.

Divide bulbs

where you want flowers like daffodils and tulips to grow in the spring.

Prune dormant plants

Wait until plants are dormant to prune them and adjust their shape.

Move potted plants

Bring delicate plants into a sheltered area, such as a greenhouse or indoor Divide plant bulbs and plant them garage, so they can continue to thrive during the winter.

Fall and winter still provide opportunities to spend time in the garden. At this point in the year, gardeners can prepare landscapes for the next season.

Tips from WHITEHALL TURF EQUIPMENT

Serious health problems may result from snow shoveling and snowblowing, including heart failure from overexertion. Many people are simply not physically fit enough to move heavy quantities of snow. Those who are may not treat snow removal as they would a strenuous exercise, which would need a warm-up period so as not to strain muscles. Furthermore. improper body mechanics can put undue stress on the lower back and cause herniated discs or degeneration in the spine.

To reduce the risk of injury when shoveling snow, consider the following tips.

- · Consult first with a doctor to get a health assessment. If you are restricted from certain strenuous exercises, it stands to reason that you will be restricted from shoveling snow as well. Many people underestimate just how strenuous snow removal can be.
- · Choose the right snow shovel or snowblower. Tools with a curved handle or an adjustable length handle will help you feel more comfortable and minimize slouching and arching of the back. Select a shovel or snowblower that is lightweight to reduce the amount of weight you have to move in addition to the weight of the snow.
- · Dress appropriately for the weather by layering clothing. Layering enables you to remain warm, but then shed layers should you become overheated. Sweating and having damp clothing could put you at risk for hypothermia. Be sure to cover extremities to

guard against frostbite.

- Warm up muscles by treating snow removal for what it is -- a physical activity. Cold, tight muscles are more prone to injury, say experts. It is advisable to spend 10 to 15 minutes with moderate exercise to get the body ready for the workout ahead. Take a brisk walk and stretch your arms, legs and back. It is best to limber up to avoid injury.
- Begin shoveling slowly, lifting only small amounts of snow. Remember that it is not a race, and there are no prizes offered for getting the job done in record time.
- Keep your back straight while bending your knees to lift snow. Position your feet wide apart for the best distribution of weight.
- Carry the shovelfuls of snow to where you want them, rather than tossing snow to the side or over your shoulders, which can only injure your body. Try to keep your arms close to your body to reduce stress on the spine.
- · If using a snowblower, always wear eye protection.
- Never reach into the blades of a snowblower to dislodge snow or another obstruction. Turn off the snowblower first and wait for a few seconds to let the blades recoil before attempting to clear the blades.
- Turn off the engine any time you are walking away from the snowblower.
- · Keep tabs on the electrical cord so that you don't trip or accidentally run over it.
- · Do not allow children to operate the snowblower.



Fax (610) 432-1081

whitehallturf@enter.net

Outdoor Power and Turf Equipment Specialists

Kitchen cabinets: reface or replace?

many homes. That popularity likely decide if they need to replace or reface has something to do with why so their cabinets. many homeowners spend sizable sums renovating their kitchens. According to highlights from the 2022 U.S. Houzz Kitchen Trends Study, the median spend on major kitchen remodels grew by 14 percent from the previous year, and minor remodels increased by 25 percent. Spurred on by increased time spent at home during the pandemic, the main impetus for kitchen remodels according to the study was that homeowners wanted to make these improvements all along and finally had the time and means to

There are many aspects of a kitchen that homeowners can change. Houzz found 94 percent of renovators either fully or partially replaced cabinets in their improvement plans. Cabinets are a major component of kitchen layouts. Cabinets help to establish the aesthetic of a kitchen and serve a useful function, providing necessary storage space to ensure the room does not appear cluttered.

Homeowners have

The kitchen is a busy room in renovations, and they may need to

Replacement

Cabinet replacement involves removing all of the existing cabinets before new cabinets are leveled and installed. According to the home improvement resource The Spruce, homeowners can expect to pay between \$13,000 and \$30,000 for contractor grade cabinets. Cabinet replacement is a good idea when homeowners want to add more cabinet space or create a new layout in the room.

Refacing

Cabinet refacing is less messy and less disruptive than replacement. All cabinets remain the same size and in the same location. The cabinet boxes must be in good shape to facilitate a refacing. The process involves installation of new drawer fronts and cabinet doors, as well as veneering of the cabinet boxes. New hardware different typically is installed as well. The options when it comes to cabinet insides of the cabinets typically



remain the same. The Spruce says ensuring everything fits and is cabinet refacing can be 30 to 50 leveled appropriately. Homeowners percent cheaper than a replacement.

to change their cabinets. Cabinet and drawer panel installation can replacement can be a do-it-yourself be complicated and is best left to job, but it involves measuring and qualified contractors.

who choose to reface their cabinets themselves may opt to paint or Most people call in professionals restain. Wood veneer or a new door

Kleckner & Sons: Where Personal Service Meets Modern Convenience

Miss the charm of old-school shopping? The warmth of a salesperson recalling your last purchase? Yearn for a time when questions weren't answered by bots and the sales team lived in the same community you did? That personal and reliable shopping experience can

still be found in the Lehigh Valley at Kleckner & Sons Appliances & Service.



Known as "the leader in appliances and service," this family-run mainstay of the Valley pleasantly surprises many customers with their competitive pricing that's in line with most of the big box retailers.



Yet, what truly sets them apart is their unshakable commitment to real, genuine customer care. With an expansive 79 year legacy and stores in Whitehall and Emmaus, Kleckner & Sons has outlasted many of the bigger names in the business. It's almost become a rite of passage in the Valley to make your first major appliance purchase from this locally-owned store, with many customers being the third or fourth generation to shop here.

EMMAUS Mon.-Sat. 9 am-5 pm **Closed Sunday** 610-965-9851

Mon.-Fri. 8:30 am-8:30 pm Sat. 8:30 am-5 pm Open Sun. Noon-4 pm

WHITEHALL

610-433-4202



KLECKNER&SONS The Leader **APPLIANCES & SERVICE**





Full line of name brand appliances and Sealy mattresses

Professional sales staff & factory trained service technicians

"SERVICE IS **OUR MOST IMPORTANT PRODUCT"**

BRANDS YOU KNOW & TRUST at Two Great Locations

EMMAUS

575 CHESTNUT ST 610-965-9851 Parking & entrance in rear off Moyer St.

Hours: Mon - Sat 9am to 5pm Closed Sundays EMMAUS ONLY Evening hours by appointment

WHITEHALL 2177 MACARTHUR RD 610-433-4202

Hours: Mon - Fri 8:30am to 8:30pm Sat. 8:30am to 5pm • Sun. 12pm to 4pm

WWW.KLECKNERANDSONS.COM

What to know about kitchen countertop materials

most homes. Kitchens have become the risk of chipping. Costs vary by Reports recommends always using more than just places to prepare location and product availability, a cutting board when preparing meals, with many functioning as gathering spaces and even go-to dining spots in homes that do not feature formal dining rooms.

So much time spent in the kitchen makes it worthwhile to invest in these popular spaces. Kitchen renovations are high on many homeowners' to-do lists, and there's many decisions to make once they commit to redoing the room. When renovating a kitchen, homeowners will have to choose which countertop material they want to install, and the following rundown of popular options can help simplify that decision.

Quartz

Quartz is considered a lowmaintenance and durable countertop material. The home improvement experts at This Old House note that quartz countertops are typically 94 percent ground quartz and now come with an honed, sandblasted or embossed treatment, which makes them appealing to homeowners with varying ideas on the ideal look of a kitchen countertop. Quartz can crack if it's not handled properly. and edges and corners can chip over

"OUR EXPERIENCE IS YOUR BIGGEST ASSET"

Scan, Unlock, Own: Your Path To Jim Thorpe & Beyond!

MEET OUR TEAM OF EXPERIENCED REAL ESTATE PROFESSIONALS:

 MARION C. DOMSKI - BROKER/OWNER | 570-413-3588 STACY SCHWARTZ - REALTOR | 570-242-5401
 NICOLE FIKENTSCHER - REALTOR | 570-413-4435

LEE MARZEN - REALTOR | 570-778-5855

but quartz typically costs about the meals on laminate. same as natural stone.

Granite

no two slabs of granite are the same, and that uniqueness has long appealed to homeowners. Tests run by Consumer Reports found that heat, cuts and scratches did not harm granite, though this material, like quartz, can crack around edges and corners. Granite is a durable material that, if properly maintained, can last several decades. Granite also is nonporous, which makes it resistant to bacteria.

Laminate

200 North Street Jim Thorpe, PA

Call (570) 325-8788

Laminate countertops appeal to budget-friendly homeowners and Consumer Reports notes that they're easy to install. Home Depot also notes that laminate countertops come in a wide range of colors, textures and designs. Laminate countertops also are durable, which helps budget-conscious homeowners stretch their dollars even further. Laminate countertops are easily maintained, though it's also easy to permanently damage

Kitchens are the busiest rooms in time. Rounded edges can minimize them with knives, so Consumer

Butcher Block

Butcher block countertops are Consumer Reports notes that among the more unique options homeowners mav consider. Sometimes referred to as "wood countertops." butcher block countertops are made from wooden strips that are fused together. The home improvement experts at BobVila.com note that butcher block is among the more affordable materials, but the final cost will be dictated by location and availability. BobVila.com notes that butcher block countertops are highly sensitive to liquid, so exposure to moisture should be limited. Sealing butcher block countertops immediately after installation can help protect against bacteria and warping. Though butcher blocks can be high maintenance, many homeowners find the unique look is well worth the extra elbow grease.

> Kitchen countertops define how the room looks, and homeowners have many options to choose from when designing a new kitchen.



DIRECT DEPOSIT www.fms.treas.gov/eft





Are you in the market for a new wood, gas, pellet, coal, oil stove or fireplace? Look no further than K.C. Stoves and Fireplaces! Our family owned business, since 1988, has everything you need to heat your home efficiently. Come on in and feel the heat at K.C. Stoves and Fireplaces and speak with our knowledgeable sales staff.

Come visit us at our showroom in Alburtis where you can see our full line of quality products. We have 70 units on display and 50 operating units for you to check out. We carry a full line of stoves from Harman, Quadra-Fire, Jotul, Napoleon and Vermont Castings.

Our friendly, experienced and knowledgeable sales staff will work with you to find the best fireplace or stove that suits your home and needs. All of our NFI certified technicians will install your unit efficiently and professionally. We guarantee you will find what you need to heat your home and will not be disappointed.

Check out our Google reviews.....here a just a few!

"I would highly recommend this establishment. They go above and beyond to give a helping hand. My husband and I are truly grateful for the owner and staff here. They were willing to step in and to assist us, when our truck became disabled. Not once was there any hesitation to lend a much needed helping hand. Top notch at it's best thanks again and God bless you all." - Tara B.

"Top notch service and installation. Had a pellet insert installed in my existing brick fireplace. The two installers used care when inside my home by putting down drop cloths and blankets to protect the floor. The install was completed in a professional manner. They took the time to show me how to operate and clean the stove." - Justin S.

"KC has put two stoves in for me. One replaced a coal boiler tied into a hydronic system. Emily and Kathy in the office are efficient and quick and what little they did not know about the products, they found out for me fast. Keith knocked out a survey very quickly.

I got what I paid for. Herbie and Kevin (the former owner, I believe) Kirk, and "the kid!" did a killer job. They got a complex hydronic system up and running after muscling the old boiler out of my basement and within a few hours I was stuffing splits into my new stove.

Had a few questions about some lingering issues with the hydronic system and Kevin called me back from his personal phone number the next morning; I had them ironed out quickly. A major change to my heating system up and running smoothly in well under 24 hours for a price that wasn't inexpensive, but was an excellent value.

How often do you get that nowadays? " - Liam I.

"Hard to come across quality this good now-a-days. I'd give more than 5 stars if I could. Can't say enough about this place! I called with a few questions about my fireplace. Not only were they super friendly, but also took their time to talk to me explaining the answers to the questions I had. Instead of treating me like just another dollar for the business, they treated me like an actual human being who needed help. When I went into the store, they had my item ready to go, making it super timely and convenient. I went home with my new products to install, I installed them, and resolved all of my issues I was having. They really know what they are talking about and do a great job with their business. I recommend this business to anyone who is in need of the services and products they offer!" - Marc K.



What to do to prepare your garden for winter

Gardens provide an for the winter. Once idyllic escape from the garden soil is exposed, hustle and bustle of add a layer of compost, everyday life. In fact, leaves, aged manure, many gardening enthu- and, if necessary, lime, so they can spend the North Carolina Coopnext several months tending to their plants under the warm sun. But a gardener's work is never truly done, and the work to make gardens stun in the spring es soil pH. Low soil pH actually begins during makes it hard for certhe preceding fall.

Preparing gardens for winter is an important step that can help homeowners ensure their gardens return to full strength in the spring. The tasks necessary to prepare gardens for winter may depend on what homeowners are planting, but the following are some general maintenance suggestions that can keep gardens safe this win-

Remove weeds and debris. Weeds and debris are unsightly and detrimental to plant life in spring, but they also can be harmful in the winter. Weeds and debris left to linger in gardens through the winter provide overwintering spots for insects and can contribute to disthat weeds and debris are removed before the ter. Don't wait until the The Farmer's Almamove the roots of weeds, mesh hardware cloth adversely affecting the can effectively protect garden as a result.

The Farmer's Almanac winter. advises homeowners before they settle in in the fall.

siasts typically cannot gently tilling it into the wait for the spring thaw soil. According to the erative Extension, the only accurate way to determine if lawn or garden soil needs lime is to test it. Lime makes soil less acidic and reductain plants to grow, but acidic soil is ideal when growing blueberries. Test the soil for lime and amend it depending on what you hope to grow in the spring so it's ready to thrive when winter ends.

· Remove dead or diseased plants. Dead or diseased plants should not be left in the garden through the winter. These plants can attract insects and are vulnerable to disease, which can make it hard for the garden to thrive in the spring.

· Protect fruit trees. If you have fruit trees, install mouse guards around the base to prevent mice and voles from killing the trees over the winter. If left to their own devices ease. So it's imperative over the winter, mice and voles may eat the bark of fruit trees, killground hardens in win- ing the trees as a result. ground hardens, as that nac notes that mouse can make it hard to re- guards made of fine fruit trees from hungry · Prepare the soil. mice and voles over the

A gardener's work to gently till the soil in is never done, and the their gardens so they work to create beautiful can expose any insects spring gardens begins

Native Pollinators

As the 2024 planting season winds down, it's never too early to start thinking about ideas for next year. Pollinators and native plants have always been popular, but over the past decadeplus, there has been a noticeable uptick in the demand for these types of perennials.

Hummingbirds, bees, and butterflies all play a vital role in keeping a healthy ecosystem, not to mention help tremendously with the production of the food we consume on a regular basis.

By planting native varieties of pollinators in your garden or landscape, you will be helping with all of the above.

Some popular varieties of such plants can be seen in the picture below. Coreopsis verticillata (Whorled Coreopsis) has threadleaf foliage that grows in a vertical mounding style. Their bright yellow flowers add a spark of color throughout the summer.

Liatris ligulistylis (Meadow Blazing Star) is a taller option (stands between two and three feet tall). Butterflies love their upright flower spikes that are lavender in color.

Solidago odora (Sweet Goldenrod) is a clumpforming perennial flower that is a vibrant yellow that even has a slight, but sweet smell to it when in full bloom.

Monarda fistulosa (Wild Bergamot) is a great variation of what is commonly referred to as "Bee Balm." This perennial has a light green foliage that is covered with frilly flowers in various pink and purple shades. There are many other types of Monarda in existence, but this is the one that you want if you're leaning towards a more "native" theme.

These are just a handful of ideas for next year and beyond. Within the native pollinator world, there are dozens of other options that I encourage you to do some research on. Heliopsis helianthoides, Asclepias sullivantii, and Pycnanthemum flexuosum are all great options as well.

All of the above items will be available at Herbein's Garden Center in 2025, plus many, many more.



How to help houseplants survive a long winter

plants for the months ahead. Plants closer to windows where they can may be pruned to increase the make the most of each day's sunlikelihood that they will return in light. However, it's important that full bloom come the spring, while there's ample distance between the lawns may be aerated so cool-sea- plant and the window, especially son grasses can get the nutrients, when winter temperatures get esneed before winter arrives?

houseplants much like they do lawns, gardens and trees. So it's vital that people with houseplants Watering do not overlook the need to keep houseplants going strong as fall when the temperatures drop. The gives way to winter.

Location

winter, which means some house- winter can be especially harmful to substances can block pores on the plants won't get as much sun as indoor plants. Plant owners can try plant.

energy preparing their flowers and plants may need to be relocated water and oxygen they need when pecially cold. If the plants are too the temperatures dip. But what close to a window on cold days, about houseplants? Do indoor they could freeze. Keep them close houseplants need the same type of enough to the windows to get ampre-winter TLC that outdoor plants ple sunlight but far enough away so they don't get too cold. In addi-As the seasons change, so, too, tion, keep plants away from drafty do the conditions outside. And windows as well as heating vents, those conditions affect indoor as extreme temperatures are not conducive to healthy houseplants.

Watering needs also may change Nursery in Oregon note that all Hours of daylight shorten in winter. In fact, overwatering in

As fall gradually gives way to they were accustomed to over the decreasing the frequency of their winter, gardeners expend ample last several months. That means watering by half each winter and see how the plants respond.

Cleaning

Cleaning plants is another way to help them survive a long winter. Dust settles in many homes in winter, when windows tend to remain closed for months on end and fresh air isn't circulating around the house as much as it is in spring and summer. Pistil's Nursery notes that dust inhibits a plant's ability to photosynthesize, thus compromising its ability to make it through a winter unscathed. Better Homes & Gardens recommends using a soft-bristle paintbrush, a toothbrush or pipe cleaner to remove dust from African violets and other fuzzy-leafed plants. Gently washing plants with a paper towindoor plant experts at Pistils el or cloth that's been moistened with water can remove the dust. houseplants need less water in Oils and polishes should not be used to make leaves shine, as these





Heating & Air Conditioning

All Air Solutions is a family owned and operated full service residential HVAC company, proudly serving the Lehigh Valley for over 18 years. We service all makes and models including heat pumps, furnaces, boilers and ductless systems.

Our company is dedicated to excellent customer service and professionalism, with technicians that are knowledgeable and courteous. We take great pride in our work and strive to satisfy all of our customer's HVAC needs!

We offer a variety of new systems including our best seller, ductless mini splits, with free estimates, several financing options, and the best warranties in the industry. Don't forget about our indoor air quality products such as our UV lights, humidifiers and air cleaners to keep the air in your home clean and safe!

If your are looking for heating or cooling service, maintenance, repairs, installations or indoor air quality, call us at:

610-837-3620 and we will be glad to help!



Service is our family tradition at Overhead Door

Whether you're a homeowner needing service for your garage door opener, or a builder looking to contract with a reliable company for garage doors, Overhead Door Company of Allentown™ is ready to serve you.

For more than 60 years, the Potocnie family has been serving both residential and commercial customers in the Lehigh Valley, the Poconos and Bucks County with garage doors, garage door openers and loading dock equipment. Now, a third generation of the family is part of the business. The late James J. Potocnie established Overhead Door Company in 1962, working long hours to build up the business with the help of his wife, Rosie.

His son, James M. Potocnie, worked with his father for years and eventually became sole proprietor. The third generation, Michael and his younger brother Andrew, are a part of the company, working in sales for 20 and 18 years, respectively.

They, along with 25 full-time employees, provide prompt, courteous and expert service 24/7.

We have been recognized by the Whitehall Chamber of Commerce as 'Outstanding Business of the Year', the Women's Choice Award for over a decade, and we are members of several professional organizations.

We were recognized by Overhead Door Corporation as the largest Overhead Door distributor in a small market area. Our sales force has good relationships with the area's top architects, commercial contractors and residential builders, and serves individual homeowners with the same expertise and courtesy.

Visit our showroom at 4498 Commerce Drive, Whitehall, and call 610-262-3530, visit our website at ohdallentown.com, or visit us on our Facebook page.











A beginner's guide to fall planting and maintenance

a prime time to tend to gardens.

The tree and bare root retailer Bower & Branch advises that soil temperatures in many regions of the country may still be warm enough to encourage root growth well into the start of winter. Furthermore, fall is often the ideal time to plant, fertilize and keep a garden going or to get a head start on next year's bounty.

Here are some tips to make the most of the fall gardening season.

· Think about fall annuals and bulb planting

Near the end of September, start planting cool-weather-loving pansies and violas for pops of color as summer flowers fade. Also, it's a good idea

Spring and summer to come before they sell add color around the landare perhaps the busiest out in stores. Wait until times of year for garden- the temperatures really ers. However, fall also is cool down before planting them in desired spots for spring sprouts.

Sow salad seeds

Lettuce, spinach, radishes, and arugula tolerate cooler temperatures. Try new and interesting lettuce varieties and enjoy salads well into the fall season.

Take inventory of the sun

Positioning a garden carefully means maximizing hours of sunlight, which begin to dwindle in the fall. Experts say gardens grow best in sunny locations that receive six hours of direct sunlight each day. This is where container gardens can be helpful, as they allow gardeners to move plants into spots that will get ample sunlight.

· Fill in landscaping

scape and brighten up homes to add curb appeal. In addition to pansies and violas, asters, kale and chrysanthemums are fall blooms. Keep in mind that mums can come back year after year. So take them out of those flower pots and get them into the ground. They can be enjoyed next year as well, sprouting in early spring and developing leaves and buds through late summer.

Clean up unwanted growth

Fall is an ideal time to cut back spent vegetable plants and get rid of errant weeds. Rather than bagging leaves, mow them with a grass catcher and then add the mix to a vegetable garden as an excellent soil insulator. The nitrogen and carbon will fertilize the soil, enhancing growing possibilities and limiting weed growth.

Propagate plants in the fall

As temperatures gradually begin to cool, start

taking cuttings from pe- gate stems using rooting rennials, gathering seed hormone and other techpods from azaleas and niques. rhododendrons and dividing hardwood cuttings, says the resource Gardening Know How. Consult with a garden center or horticulturist on the

proper ways to propa-

Continue to water plants


Water is essential in the fall and winter as roots can still be growing. Gradually reduce watering duration as plants go dormant.

Fall planting maintenance can extend gardening season and improve the chances of growing a healthy spring garden.



WWW.LEHIGHTONOUTDOORCENTER.COM

610-377-1230






Did you know?

with bathrooms rooms to renovate. unique to each home, Bath Association told being Architectural Digest and the require the most labor- looking for less costly which Labor is indeed a are projects that can renovating a home, tend to require a less as the Construction significant financial Labor labor cost percentages and bath remodels. construction are

Homeowners between 20 and 40 eve on percent of the total improvement budget of a given projects should know project. The final cost that kitchens and of any renovation tend to project will depend the most costly on a host of variables An affiliate of the including the square National Kitchen and footage of the room remodeled materials in 2023 that kitchens homeowners choose. bathrooms However, homeowners intensive renovations, renovations may want contributes to consider revamping significantly to the high their dining rooms and costs of such projects. closets, each of which significant cost when make a difference and Market commitment than indicates projects like kitchen









1-877-881-6264

610-681-6264

Barbosa Sewer & Drain make quality service their goal. A family owned & operated business for 25 years, with over 30 years of experience in this field. The company has lifelong ties to the local area, and is proud to serve its customers with all of their septic needs, including septic cleanings, repairs, and installations. Emergency service is also available.

Call now to schedule your fall septic system cleaning to keep your system running smoothly and to become one of their many loyal customers.

Credit Cards Accepted • Quality Service Guaranteed



Residential and Commercial

Complete Septic Specialists

Don't Forget to Add Septic System Cleaning * to your Fall "To Do" List

Let us care for your septic system, so it will take care of you all winter long.

> 610-681-6264 -877-881-6264 **Credit Cards Accepted**

CLIP AND SAVE!!! SEPTIC SERV **New Customers Only**

Tips to transform a living room into a go-to viewing space

Watch parties are their entertaining space can speak with a local latest episode of a favorite space is limited. For friends.

Many bars restaurants have recognized the popularity of watch parties and looked to capitalize on the trend, particularly sporting events. Watch parties can make for a fun night out, but much to make their own series finale.

course, guests for the layouts. Open layouts Homeowners who love claustrophobic, and such to host can determine designs also make it easy their ideal gathering size to accommodate more and then work to ensure guests.

wildly popular. Whether has enough seats to contractor to determine it's a gathering for the accommodate everyone, ways to convert living big game or a group of Multifunctional spaces into open floor friends anxious to see the furniture can help if plans. television show, watch example, some stools internet. Whereas cable parties have become a that are typically used television used to be fun way to enjoy special as footrests can be the go-to option when events with family and repurposed as seats when watching sports, movies guests arrive and an and television at home, and upholstered coffee table streaming can provide an additional have now taken over, space for guests to sit. as Another option is to work with a contractor to add a built-in window seat or bench beneath a picture Football League games. window.

· Convert an existing homeowners can do space into an open floor plan. A 2023 survey living room a go-to spot from Rocket HomesSM for the next big game or found that more than individuals of half · Expand seating surveyed preferred open space, if necessary. Of layouts to traditional big game or movie night can make living spaces will need a place to sit. feel more airy and less Homeowners

· Invest in your platforms many, including Peacock, Amazon Prime and Netflix, are now even broadcasting National Homeowners who want to host watch parties must invest in high-speed internet and perhaps even a new router to ensure games and shows are not interrupted by the dreaded spinning wheel or issues that can arise if internet speeds are slow. If necessary, relocate the router to the living room to reduce the risk of streaming interruptions.

· Reconsider your lighting scheme. If movie nights or television shows dominate your watch party schedule, some recessed lighting in the living room can reduce glare and reflections on the screen once a movie or show begins. Recessed lighting above a mounted television can illuminate the screen so everyone can see it but won't

Consider upgrading provide an extraordinary settle in for a memorable television and viewing experience, but game day or movie night sound. It goes without they also can stretch experience. saying that a television homeowners' budgets. is wildly important when A 4K television won't embrace hosting a watch party. cost nearly as much, and strategies to make watch The experts at Best Buy these devices also provide parties an extraordinary note that 8K resolution superior image quality. experience for themselves appear in the screen and is the highest resolution When a new television is and their guests. adversely affect what available in the television paired with a premium

market. Such devices soundbar, viewers can

Homeowners various





Mauch Chunk Pharmacy

Senior Discount • Vitamins • Health and Beauty Aids

Carlton Cards & Gift Items • School Supplies • Administer Vaccines

MONDAY-FRIDAY 9 A.M.-6 P.M.

MCT PLAZA 1204 North Street, Jim Thorpe, PA Phone 570-325-5020 Fax: 570-325-5028

www.mauchchunkpharmacy.com







FAQ about garage remodels

Homeowners tend to want to maximize all of the space they have in their homes. For some this may involve turning a garage from a utilitarian space into one that serves multiple purposes.

According The Mortgage Reports, home-buying and improvement resource. garage renovations can increase the value of a home and add living space. Garage remodels can create additional storage space, provide an area for a home gym or even create room for a home office. Prior to beginning a garage remodel, homeowners may have some common auestions about process.

How much does the renovation cost?

Several factors will ultimately determine the final price of a garage remodel, but HomeAdvisor says the national average for a garage remodel falls between \$6,000 and \$26,000. Most homeowners come in at around \$15,000 for a total garage conversion.

Will I recoup the investment?

A garage conversion adds value to a home if it creates new and usable living space. The firm Cottage, which pulled together a team of builders, architects and technologists, advises average garage conversion provides an 80 percent return on investment. That ROI depending varies location.

How can I upgrade the flooring?

Garages traditionally feature concrete floors. Although durable. concrete floors can feel damp, hard and cold underfoot. Both vinyl plank and epoxy flooring



design and functionality of the garage.

Can I have the best of both worlds?

Sometimes a garage needs to serve many Lofting the garage means a homeowner can still park on the lighting in the cars or utilize the lower space as a living area, all the while items are experts at Danley's say stored overhead. Some window flip this design scenario enables people to circulate and have the loft area as air in the garage without a bedroom or finished having to open the garage living space, while the door. lower portion remains a lighting means the garage traditional garage area. can still be enjoyed or Another thought is to utilized after dark. Spread finish only a portion of out lighting in the garage,

be room to park a car and the remainder will serve another purpose.

What are other ways to improve the garage?

Installing windows or improving garage can be important. The garage improvement installation Improving the garage. This works and use a combination

garages where there will lighting just as one would in the home itself.

How do I deter bugs or other pests from entering?

Insects often want to hunker down in garages, and they may find it easy to get inside a garage. Keeping the garage clean and organized is the best

options can elevate the well for two- or three-car of overhead and task way to deter pests and to decrease the risk of insect spot infestations before they become problematic, indicates Mosquito Joe pest control company. can add value and plenty Reducing water humidity in the space, weatherproofing at the houses cars or hosts base of the garage door neighborhood and other entry spots and night, a garage renovation utilizing insect repellents can be well worth the to make the garage less hospitable

infestation.

Remodeling a garage and of usable space to a home. Whether a garage game investment.





ining room conversion ideas

take a stroll through their homes career networking resource LinkedIn and find at least one space that noted that 13 percent of jobs posted to could be repurposed to provide more the platform were for hybrid positions. functionality. Real estate professionals That means millions of workers can still know that such sentiments are not utilize an accommodating home office uncommon, and many point to formal dining rooms as spaces that have fallen converted to provide such a space, and out of favor in recent years.

common in newly built homes, but the pivot toward open concept floor plans lighting fixture can instantly transform left it up to homeowners to decide if such spaces were for them. In a 2017 book published by the Cotsen Institute of Archaeology Press, authors used cameras to monitor life in many people's homes, including how they used each room. The authors concluded that formal dining rooms were rarely used for eating. If that sounds a lot like bookshelves and perhaps an expanded home to many current homeowners, floor-to-ceiling window overlooking a then it might be time to consider some side or backyard can help homeowners ideas to convert formal dining rooms to make these spaces more functional.

Home office: Though the percentage of professionals working resident yogi and/or artist living under remotely has dipped considerably since the end of the pandemic, hybrid working is perhaps among the more lasting work-related byproducts of COVID-19. In its Global State of Remote and Hybrid

The inevitable slowing of activity in the

garden during fall marks a time to shift

attention from constant plant care to

preparing the landscape for next season.

It may be tempting to simply let Mother Nature take over, but a little pre-winter

TLC can ensure gardens make it through

for compost and other fertilizers. However,

vegetable plants that are left to sit can lead

to decay in the garden. Decaying plants

can serve as hosts for pest populations

and diseases. Rotting vegetables also can

drop unwanted seeds into the soil, which

eventually can strip nutrients that normally

would go to next year's crops.

Many homeowners can undoubtedly study published in early 2024, the space. A formal dining room can be the good news is that such a conversion need not require extensive renovations. Formal dining rooms were once A fresh coat of paint, an additional outlet or two and perhaps a new overhead the space at minimal cost.

> Reading room/library: Homeowners who dream of having a designated space for quiet reading can convert a little-used formal dining room into a space to curl up with a good book. Some comfortable armchairs, built-in create a home library that will be the envy of any avid reader.

> · Studio space: If there's a the roof, then converting a dining room into a yoga or art studio, or perhaps even a hybrid space for those who enjoy both activities, is a no-brainer. A voga studio conversion may not require as much

early in the season because it is attractive. But mulch also does much to reduce water loss and protect the soil from erosion. It may inhibit weed growth as well. Replacing mulch when the mercury drops can insulate the soil, which helps to regulate soil temperature. A thick layer of mulch around root vegetables left in the garden can offer protection against hard frosts.

Remove spent plants Prune dormant plants Decomposing organic material is the basis

Wait until plants are dormant to prune them and adjust their shape. Most shrubs and trees should be pruned in late winter, right before new growth.

Move potted plants

Bring delicate plants into a sheltered area, such as a greenhouse or indoor garage, so they can continue to thrive during the winter.

Fall and winter still provide opportunities to spend time in the garden. At this point in the year, gardeners can prepare landscapes for the next season.

Ornamental plants and perennials can be cut back in fall. Cut down stalks and remove leaves.

Replenish mulch

winter unscathed.

Gardeners may have added mulch around shrubs and other areas of the landscape

For More Help Call or Stop By

KOCH FARM SERVICE, INC.

844 Catawissa Road, Tamagua • 570-668-3849



bathroom renovation, but an ideal home yoga space requires more than a mat and room to stretch. The Yogapreneur Collective notes that flooring in a additional ways to repurpose a dining yoga studio should be non-slip, easily room include a gaming room for avid cleaned, durable, sound-absorbing, and low maintenance. The Yogapreneur collectors or a pantry for foodies who Collective asserts that different flooring love to cook but need some extra space materials may be ideal for certain types to store ingredients and tools of the of yoga, noting that cork flooring is a trade. go-to choice for professional studios that offer hot yoga. Similarly, the right flooring for an art studio may depend on utilized on occasion, homeowners may the artist's preferred medium, whether want to consider the many ways to it's oil painting, arts and crafts or convert such spaces into areas that are another artistic pursuit. But any artist more usable every day.

investment as a kitchen overhaul or knows that a floor that's easy to clean is perhaps best for a home art studio.

> Additional ideas: Some gamers, a memorabilia showcase for

If a formal dining room is only



Warning signs a bathroom needs work

Homeowners know that the work involved to maintain a home is never done. The end of one project has a tendency to roll into the planning of another, and so it goes for years on end.

Fortunate are homeowners who get to choose when to begin a renovation project, but it's far more common that homeowners spot an issue and then realize it's time to renovate. When it comes to bathrooms, which can be among the more expensive spaces to renovate in a home, homeowners can keep an eye out for various signs suggesting the room needs a remodel.

· Mold and mildew: Mold and mildew is perhaps the most glaring sign a bathroom needs to be renovated or remodeled. Mold and mildew pose a notable threat to human health, as the United States Environmental Protection Agency reports that molds can cause allergic reactions. Individuals sensitive to mold may develop symptoms that mimic reactions to allergens pollen, including sneezing, runny nose, red eyes, and dermatitis (skin rash). Mold also can trigger asthma attacks in people allergic to **fading:** Stains, peeling



prevent its return.

Small signs of

ventilated bathrooms, such signs of fading that indicate not necessarily confined as those without a fan or a bathroom is in need of to the room itself. If water ones in which fans are not renovation if not a complete bills are rising significantly working properly. Mold remodel. These issues also and do not align with price and mildew will return if can serve as warning signs increases or an uptick it's merely scrubbed away, of larger issues, such as in water consumption, so the underlying cause of water issues and structural homeowners may mold must be addressed to problems, so they should leaking not be merely written off as pipes might be beneath a minor problems or eyesores. bathroom sink or behind

Mold can grow in poorly gaps in grout are small could use a little TLC are have pipes. tiled walls. Discoloration on indicate to homeowners it's · Rising water bills: the walls, peeling paint or time to consider a bathroom mold who have the condition. paint, cracked paint, and Some signs a bathroom wallpaper and/or a musty renovation.

odor may indicate leaks inside a bathroom wall. If coupled with rising water bills, these signs could be indicative of a significant that requires issue immediate attention.

· Issues with tiles: Cracked or damaged tiles in the shower and bathtub or even on the floor are unsightly and also pose a safety hazard. Cracked floor tiles can lead to slips and falls, which can be especially harmful to older residents. And cracked tiles within the shower and tub area can indicate water problems behind the walls or general disrepair. Such issues should be addressed before they escalate into something larger.

A dated vibe: Of course, some issues affecting a bathroom are not necessarily health or safety hazards but more an affront to homeowners' grasp of current styles and trends. If walking into a bathroom unintentionally feels like stepping backward into a bygone era, then it's probably time to consider a renovation or remodeling

Various signs



20. Supplement September 2024



WEEKDAYS 5AM-9AM

WAKE UP YOUR DAY NEWS - TRAFFIC - WEATHER

WFMZ.COM

Pre-winter perennial pruning pointers

might be two things people instantly associate with fall, but there's more to this beloved season than brightly colored leaves and action on the gridiron.

dening is a year-round cluding birds and insects.

one of the keys to keeping and when to do it this fall perennials coming back can help gardeners lay for years to come, and fall is an ideal time to take on this important task.

Pruning perennials in the fall is not a one-size- rennials be pruned? Gardeners know that fits-all endeavor. Accordspring is an ideal time to ing to the Old Farmer's plan and plant their favor- Almanac, some perenniite flowers and most fla- als can be cut down afvorful fruits and vegeta- ter the first killing frost, bles. However, seasoned while others can be left gardeners know that gar- to benefit wildlife, in-

a strong foundation for their gardens that will benefit them next spring.

Why should some pe-

The College of Agricultural Sciences at Pennsylvania State University hard frosts. If dead foli-sects. notes that perennials that age or dying stems aren't

Foliage and football commitment. Pruning is Understanding pruning have become diseased or pruned, disease, slugs and should I prune? infested with insects are other pests can overwinpruned to prevent those problems from resurfacing in the spring. In admany herbaceous perennials have old foliage and dying stems after several

ter in the plants. Cutting these plants down to the ground after several hard dition, according to the frosts allows the base of Old Farmer's Almanac, the plant to remain dormant over the winter but makes the plant less hospitable to disease and in-

Which


The first step to pruning perennials is to recognize which need to be pruned and which can be left intact for the winter. The Old Farmer's Almanac notes that bee balm and phlox are prone to powdery mildew and

perennials See **POINTERS** on Page 22









Submit your 'ORIGINAL' recipes for the Recipes From Our Readers 37th Annual Cookbook

published November 6 & 7, 2024

All participants will be entered into a random drawing to win a \$350 Gift Card from Giant Food Store in Lehighton.

First 100 people who send in their recipes will receive a FREE Chef Hat Jar Opener!

Categories.

- Appetizers/Sides/Salads
- Main Dish
- Desserts & Cookies
- Crockpot (Slow Cooker)
- Beverages/Slushies/ Smoothies/Cocktails
- Camping/Blackstone Grilling

Submit your recipe to tnonline.com/contests Any accompanying photos must be emailed to dhall@tnonline.com

Mail recipes to

TIMES NEWIS

P.O. Box 239, Lehighton, PA 18235 c/o Donna Hall

RECIPE DEADLINE: MON., October 21 at 11:59 PM

22. SUPPLEMENT September 2024

Transform a playroom into a space that grows with the family

a home to ensure it's accommodating to children. Childproofing is a necessity, but entire rooms also may be transformed with children's enjoyment and well-being in mind.

It's common for homeowners to set aside rooms for children to play and explore. These playrooms may initially feature infant swings and bouncers, and eventually start to accumulate the toys that kids receive on holidays and birthdays. Easels, building block sets, puzzles, video games, books, and so much more fill these playrooms where young children spend the majority of their time engrossed in imaginative play. But as children grow, playrooms may no longer be necessary. Homeowners can ensure these rooms evolve with the family, and here are a few ways to do just that.

Make it a home theater/gaming room

The National Institutes of Health says children

Parents typically make between the ages of eight certain changes around and 17 spend an average of 1.5 to 2 hours playing video games each day. It's important for parents to monitor their children's gaming, particularly when kids participate in social platform games that involve people with an internet connection chatting and working together. One way to do so is to locate the gaming setup in a central location, like a home theater room.

Establish a hobby space

Trade in kids' toys for "toys" that everyone in the family will enjoy. Turn the room into one where family members can explore their passions. This may include scrapbooking, painting, yarn crafts, collecting, photography, and more.

Create a quiet learning spot

As children grow up,





If the space is large enough, bring in some workout equipment and make the play space one that encourages exercise and fitness. You may not even need large equipalready may be in the playroom. With some free weights, resistance bands and even your own body weight, you can perform

ercises.

Expand your living space

If the playroom currently abuts another room that can use some ment and can utilize in- more real estate but is terlocking foam tiles that separated by a wall, take down the wall to increase the square footage.

Set it aside for guests

Clean out the toys and

a number of beneficial ex- bring in a bed and nightstand. Now you'll have a dedicated spot for overnight guests to stay, or a room that visiting older children (and eventually grandchildren) can call their own.

> Playrooms are muchused areas when children are young. These rooms can evolve as kids get older and families' needs change.





1000 Evergreen Ave. Weatherly, PA

www.ForesthillsRHC.com 570-427-8683



POINTERS

CONTINUED FROM PAGE 21

should be cut back once they're gone. Hostas harbor slug eggs, so they, too, should be pruned after a hard frost. Hosta leaves that have fallen on the ground should be removed as well. There's no need to cut back certain perennials if they're healthy. For example, hardy geraniums do not require pruning in the fall, and Penn State Extension notes that hardy rush to prune perenniperennials like garden als in the fall. Diseased

and moisture over the course of winter. Gardeners who are unsure about fall pruning can speak with their local gardening center for additional advice regarding which plants to cut back before winter.

When to prune peren-

Gardeners need not

mums are more likely to or infested plants can be survive a cold winter if pruned at the first sight they're left intact. That's of disease or infestation, because the tops of such but gardeners can wait plants will collect leaves until several hard frosts and snow for insulation have occurred before they prune healthy perennials. In gardening parlance, a hard frost refers to when temperatures drop below 28 F. Several hard frosts kill the uppermost growth of most perennials, making this an ideal time to prune them.

> Pruning perennials in fall can be the first step toward creating an awe-inspiring spring garden.

How to choose a water heater: Finding the best fit

homeowners American may not realize that their water heater accounts for roughly 13% of annual residential energy use. Recently, the Department of Energy (DOE) passed new water heater efficiency standards that will help save approximately \$7.6 billion and reduce more than 332 million metric tons of carbon emissions.

The federal-level Inflation Reduction Act passed in 2022. along with a variety of state and municipal programs, which can be found through tools such as Rheem®'s Rebate Finder website, offers rebates and tax incentives to make it easier to upgrade to more energy-efficient models.

Whether you are looking for a heat pump water heater or a more conventional option, here are steps to help identify the ideal water heater for any home.

Assess your hot water needs

Keep in mind the number of people in the home and estimate hot water usage (in gallons) for activities like showering. dishwashing. laundry and cooking. Identify peak usage periods such as mornings and evenings when the demand for hot water likely increases and consider available energy sources.

Choose the right type of water heater

Each category of water heater has its own set of unique advantages. Selecting the right one depends on each household's specific needs, budget and space availability. Rheem® offers a full line of to meet the demands of diverse homes and occupants while providing long-term savings.



Three primary types of water heaters, and what each style has to offer

Heat pump water heaters (HPWH): These units use electricity to move heat from the air to heat the water, making them significantly more energy-efficient than conventional electric water heaters. Benefits include lower environmental impact due to their high efficiency. These units also provide savings on energy bills. In fact, by upgrading to a more efficient heat pump water heater, the average homeowner savings could reach \$1,800 over the appliance's lifetime, with more advantages for renters and low-income households. heat pump, tank and tankless All of these features make water heaters, each designed HPWH's a cost-effective unit, providing a continuous option for the long-term.

> Conventional propane and natural gas which helps to save space. heaters

a tank that is ready for use at on energy bills, as energy any time and maintain it at a isn't wasted on maintaining set temperature until needed. hot water. Heating water Features include a lower instantaneously initial install cost and the high energy consumption for ability to provide hot water a short period of time, so a during power outages (for gas review of the home's existing models). Keep in mind that tank-type options require more floor space than a tankless water heater and use recommended. energy to replace heat losses from the tank.

Tankless water heaters: Also known as "on-"instantaneous" or demand" water heaters, tankless models are available in natural gas, propane and electric - and heat water only when it is needed. Tankless technology does not store hot water, rather it heats the water as it passes through the

a large volume of hot water in term benefits while saving requires electrical or gas systems to ensure they are compatible with the chosen model is

Consider energy efficiency and technology features

efficiency Energy and decarbonization: Energyefficient models advanced minimize energy This provides homeowners ideal water heater, remember with substantial savings on to start by fully assessing monthly energy bills while the home's hot water needs, also lowering greenhouse gas then prioritize factors such emissions. Additionally, a as comfort and maximizing supply of hot water. These number of environmentally-energy storage units are much smaller and budget-friendly options finally, research the model's tanks: Available in electric, than conventional tanks, exist, with many water warranty details to ensure being options, these units can store Homeowners will see long- STAR® certified, including for many years to come.

several options from Rheem®.

Regulatory changes: The DOE's new energy efficiency standards for water heaters, effective in 2029, aim to save consumers billions in energy costs. Electric water heaters will shift to heattechnology, using less than half the electricity of older models, while gasburning heaters must also meet higher standards. To maximize savings and ensure compliance with the latest standards, it's essential to select models that comply with the new regulations. Be sure to check the updated standards and guidelines to make an informed decision.

Technology innovations in water heating: Innovations such as smart home integration and Wi-Fi connectivity provide greater control over the water heating system and contribute to increased energy efficiency and cost savings. For instance, many Rheem water heaters include features such as EcoNet, hot water availability indicator. vacation mode for energy savings, easy energy usage tracking, and proactive leak detection and prevention.

With a sharp focus on decreasing carbon emissions and reducing energy costs for homeowners, manufacturers such as Rheem are changing the global water heating Homeowners industry. focused on these regulatory and manufacturing changes, as well as the ongoing rebates and incentives being offered, can leverage these trends to employ increase their comfort with technologies to new energy-efficient water waste. heaters. When selecting the ENERGY the unit will serve the home

24. Supplement

LIVE, EXCLUSIVE High School Sports Coverage plus so much MORE!

Only on the Service Electric Network





Three local sports channels:

SEN502, SEN550 & SEN902



INTERNET · TV · PHONE